



A successful restart of a school is measured from the moment a student or staff member steps onto the school campus.

Thinking of the school as multiple cellular zones could be a way to successfully quarantine groups of students and teachers. If COVID -19 makes it into the school, there is confidence that the exposed group remains small and their movement patterns are traceable.

Attending school in its familiar form is important for many reasons but it cannot put student and educator lives at risk. The classroom is a familiar place and psychologically directly associated with the learning process. The value of having eye contact, asking questions and being guided back on track in the moment is the most interactive way to gain progress in learning for a student.

Also, being taught by a qualified educator is proven to be the most effective learning method in the K-12 environment. Human interaction puts checks and balances in place to gauge the level of progress for each student. Without that validation, students can be left behind or even choose to not participate in the learning process.



Alumni's Classroom Health Shield

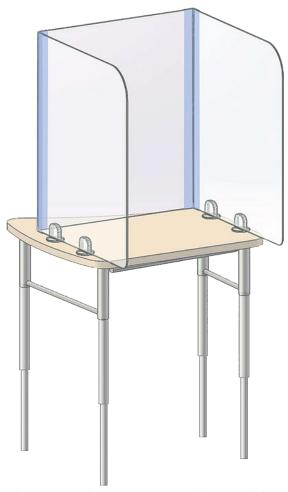


The Alumni engineers considered many factors when designing The Alumni Classroom Health Shield. Made of **sturdy clear acrylic plexiglass**, the shield maintains a physical barrier while allowing visual interaction - no need to lean over or around the barrier to see and be seen, to hear and be heard.

The objective is to contain the student and the throw of their breath without limiting their ability to communicate, allowing social interaction with other students.

A solid, non-transparent barrier can create social isolation and anxiety, leading to breaching the barrier simply to make eye contact.

Social interaction is required for students to remain positive and focused. The ability to see and hear their peers in a shielded classroom can help lower anxiety and promote piece of mind for everyone entering this new classroom environment, students and teachers, alike.



Alumni's Classroom Health Shield

The Classroom Health Shield attaches to the student desk and provides a layer of protection between students.

Actually, dual layers of protection, because each student has their own shield on their own desk, protecting the student in three directions:

Left, Right & Center.

And the student across from you and the student beside you each have the same shield - two layers of protection: Left, Right & Center.

By design, the side panels of the shield extend past the rear edge of the desk, providing even further protection.

So students can experience all the benefits of a small collaborative group, with extra added health protection ... dual layers of shielded protection.





Alumni Classroom Health Shields

Clear Acrylic Plexiglass on all three sides

Allows social interaction with others.

Full length hinges are safe & sturdy

The plexiglass panels are glued to the hinges to prevent the panels from separating.

Works with other desks, too!

Alumni's Classroom Health Shields will work with other brands of desks & tables, as long as the footprint of the Shield fits on that worksurface.

Compact Storage

When removed from the desktop, the hinges allow the Shield to fold for storage and transport.



Attaching the Shield to the Desk

The exclusive Alumni Mounting Puck features a secure - yet releasable - adhesive. The shield can easily be removed from the desk surface when no longer required for everyday use.

Round safety corners on all touchpoints

Smooth edges are safe to be around.

Custom Dimensions

Specific Shields for Flow Desks, 18x24" Desks, Boomerang Desks, and Hex Desks.

Alumni Classroom Health Shields designed to work with these popular Alumni Desks







Applying another level of assurance ... Our Best Effort to protecting our Students



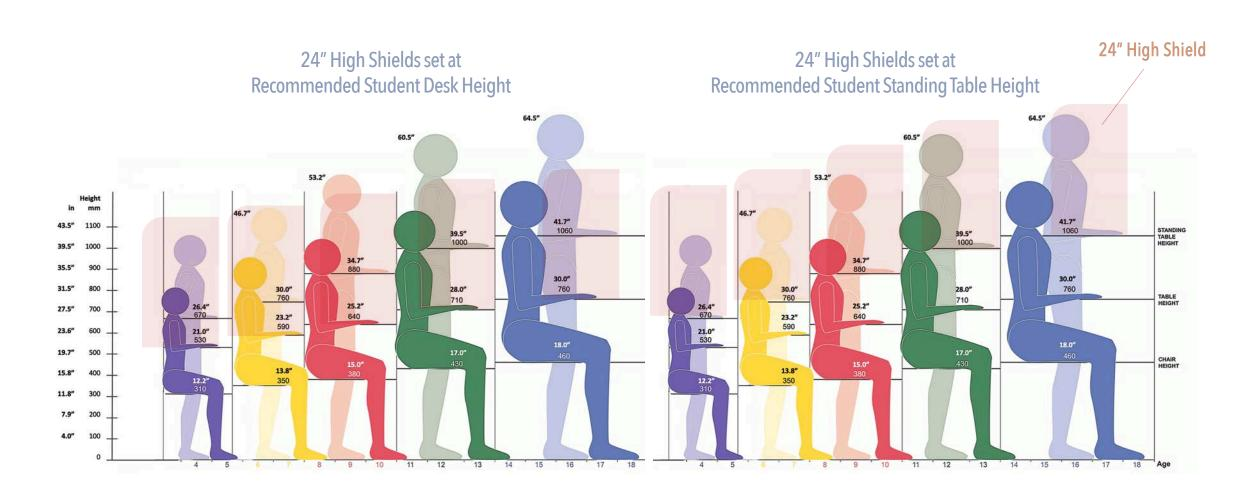
Alumni's **Flow Student Desks** create a pentagonshaped table for 5, and by placing **Classroom Health Shields** on each desk, students are provided double protection, a "must have" in close quarters.



Popular 18" x 24" Student Desks can be arranged in a variety of ways, included a pod of 4, with 4 square feet of separation in the center. Adding Classroom Health Shields to each desk surrounds the student with protection on three sides.



Size Relationship of Students Using a 24"H Classroom Health Shield





Coronavirus | COVID-19

"Keep classes together to include the same group of students each day."

"Minimal mixing between groups."

"Keep each student's belongings separated and in individually labeled storage containers."

"Ensure adequate supplies to minimize sharing of high touch materials like art supplies & electronics ..."

"... disinfect between use"

Mobile Teacher Station



CDC Guidelines for Schools

Ensure social distancing

o Phase 1 and 2

- Ensure that classes include the same group of children each day, and that the same child care providers remain with the same group each day.
- Restrict mixing between groups
- Cancel all field trips, inter-group events, and extracurricular activities (Phase 1)
- Limit gatherings, events, and extracurricular activities to those that can maintain social distancing, support proper hand hygiene, and restrict attendance of those from higher transmission areas (Phase 2; Note: restricting attendance from those in Phase 1 areas).
- Restrict nonessential visitors, volunteers, and activities involving other groups at the same time.
- Space out seating and bedding (head-to-toe positioning) to six feet apart if possible.
- Close communal use spaces, such as game rooms or dining halls, if possible; if this is not possible, stagger use and disinfect in between uses.
- o If a cafeteria or group dining room is typically used, serve meals in classrooms instead. Put each child's meal on a plate, to limit the use of shared serving utensils.
- Stagger arrival and drop-off times or put in place other protocols to limit direct contact with parents as much as possible.

Phase 3

- Consider keeping classes together to include the same group of children each day, and consider keeping the same child care providers with the same group each day.
- Allow minimal mixing between groups. Limit gatherings, events, and extracurricular activities to those that can
 maintain social distancing, support proper hand hygiene, and restrict attendance of those from higher transmission
 areas (Phase 1 or 2 areas).
- Continue to space out seating and bedding (head-to-toe positioning) to six feet apart, if possible.
- Consider keeping communal use spaces closed, such as game rooms, playgrounds, or dining halls, if possible; if this is not possible, stagger use and disinfect in between uses.
- Consider continuing to plate each child's meal, to limit the use of shared serving utensils.
- Consider limiting nonessential visitors, volunteers, and activities involving other groups. Restrict attendance of those from higher transmission areas (Phase 1 or 2 areas).
- Consider staggering arrival and drop-off times or put in place other protocols to limit direct contact with parents as much as possible.

Limit sharing (Phases 1-3)

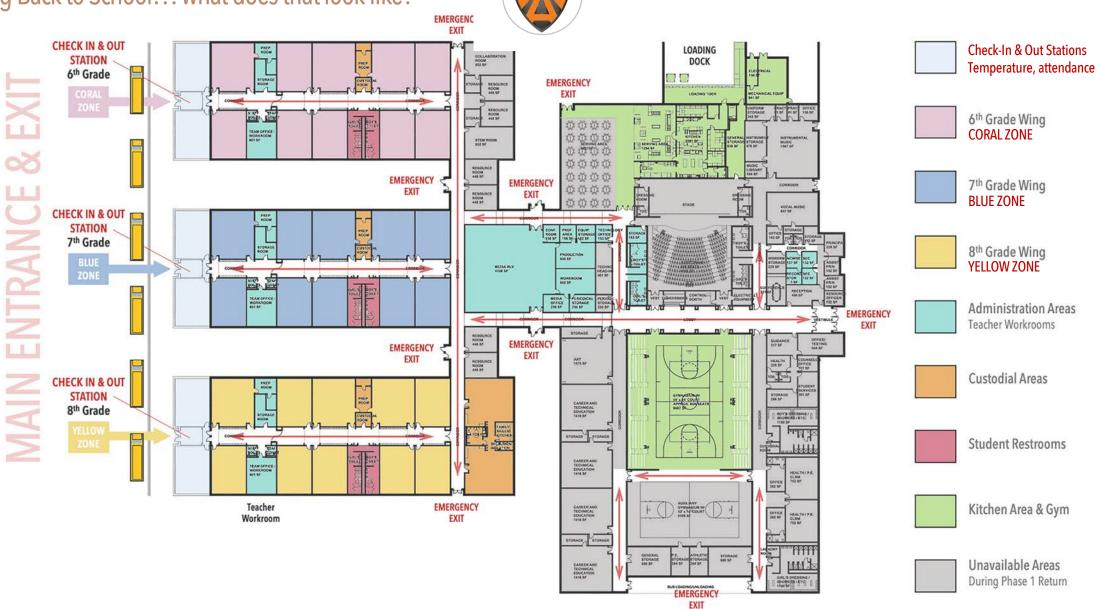
- Keep each child's belongings separated and in individually labeled storage containers, cubbies, or areas or taken home each day and cleaned.
- Ensure adequate supplies to minimize sharing of high touch materials to the extent possible (art supplies, equipment etc. assigned to a single camper) or limit use of supplies and equipment by one group of children at a time and clean and disinfect between use.
- If food is offered at any event, have pre-packaged boxes or bags for each attendee instead of a buffet or family-style
 meal. Avoid sharing of foods and utensils.
- Avoid sharing electronic devices, toys, books, other games, and learning aids.
- Prevent risk of transmitting COVID-19 by avoiding immediate contact (such as shaking or holding hands, hugging, or kissing), as well as by mediated contact.

Train all staff (Phases 1-3)

 Train all staff in the above safety actions. Consider conducting the training virtually, or, if in-person, ensure social distancing is maintained.

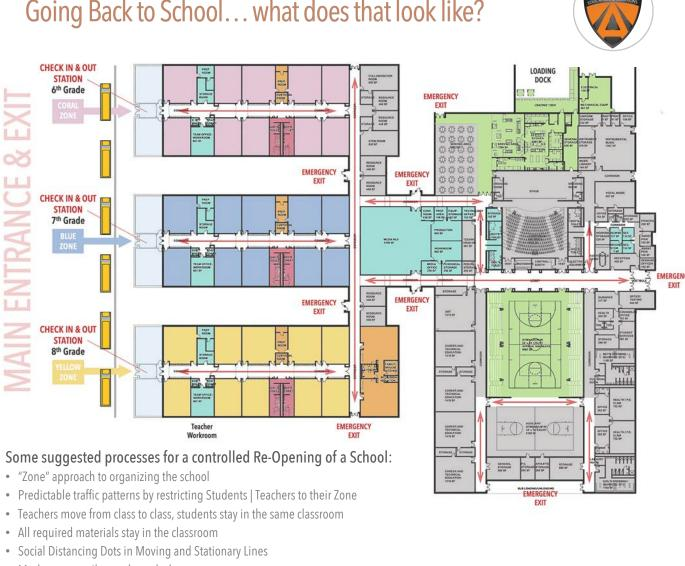


Going Back to School... what does that look like?



ALUMN

Going Back to School... what does that look like?



Possible Phase 1 Scenario

Check-In & Out Stations

Temperature, attendance

ACCESS: Entry & Exit Only Through Your Zone

Entrances at the end of the of each of the grade level wing are now the main entrances. Buses drop off and pick up at these entrances. Students & staff & visitors checked in and out here. Temperatures recorded. Attendance recorded.

6th Grade Wing

CORAL ZONE

All 6th grade students enter & exit through the Pink Entrance. All administration staff & teachers check in & out through this entrance as well.



BLUE ZONE

All 7th grade students enter and exit through the Blue Entrance. All Kitchen & Custodial personnel check in & out through this entrance as well.



YELLOW ZONE

All 8th grade students enter and exit through the Yellow Entrance. All Visitors check in & out through this entrance as well. All visitors must contact the School Office & preregister prior to their appointment.



Student Restrooms

Kitchen Area & Gym

Unavailable Areas

During Phase 1 Return

Close Multi-Use Areas

The Media Center serves as Admin Staff offices. Closer to the Classroom Wings. Offices & spaces assigned. Dedicated Staff Restrooms in the hallway behind the Media Center. Teachers in each Grade Wing have Staff Restrooms & Workrooms.



Constant Cleaning

The Custodial Staff in former Family Services Room across the hall from 8th Grade Wing. Close to the Classroom Wings & wing-specific rooms for cleaning equipment & supplies. This area has its own restroom and a small kitchen. Extra staff hired.



Each Grade Wing has its own set of Restrooms for Boys & Girls. Staggered trips to the restrooms. Never more than 10 students in the restroom at one time. Restrooms must be cleaned every hour that the school is open, until further notice.

Lunch & Snacks in Classroom | Staggered Visits to the Gym

The Kitchen to prepare all food. No in-room snacks. Breakfast & Lunch to be wheeled to the classes. The Gym will be open for class activities on a scheduled basis. Exercise design by the Phys Ed Instructor. Outdoor exercise if possible.

Zero Access Outside of Your Zone

Only Entrances for Students, Staff & Visitors are through the Grade Wings Entrances, until further notice. All other outside doors are now Emergency Exits. So Hallways will remain open to those Emergency Exits. All areas grayed out on the attached map are now closed and unavailable for use. The Custodial Staff will be concentrating on cleaning and sterilizing and they will not be able to maintain all of those other parts of the school.

- Masks worn until seated at a desk
- Temperature checks before allowing entry
- Automatic Hand Sanitizer at School entry points and Classroom entry Points
- Staggered start times & finish times

Going Back to School... what does that look like?



Arrows show one Orange Teacher's pathway to and from the 5 Orange classrooms, starting and ending in the Team Storage Room, where the Mobile Cart is stocked & parked.

TEAM STORAGE CUSTODIAL STORAGE OFFICE WORKROOM

Increase protective measures by decreasing Student | Teacher traffic

Closeup of the **BLUE ZONE** the 7th Grade Wing

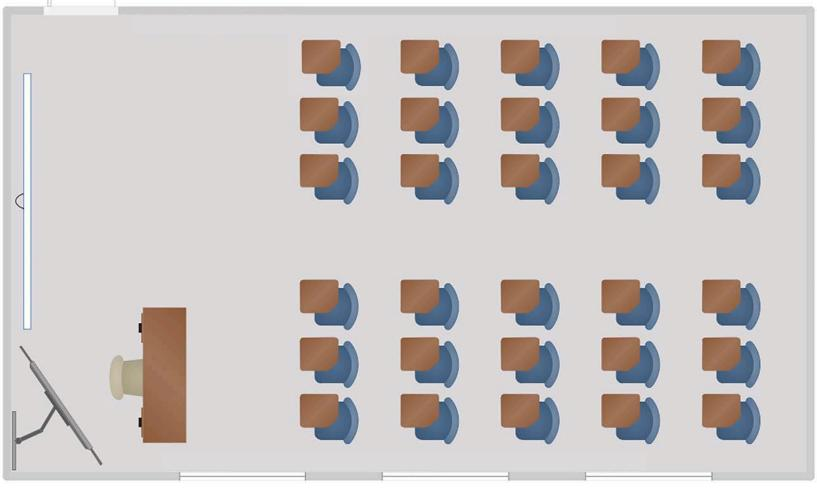
Mobile Teacher Station

In this scenario ...

- Each classroom features **30 Flow Desks** in 6 groups of 5
- Each classroom features 6 each AALC centers, one for each Flow Group
- Each desk has a Classroom Health Shield, which is how that many students can be in that space
- There are two teams of 5 teachers who each have 5 classes to work with during the day
- Orange Team serves Rooms 1 thru 5
- Yellow Team serves Room 6 thru 10
- Teachers move from class to class, students stay in the same classroom
- The arrows show one teacher's pathway from class to class, and in and out of the Staff Office Workroom.
- The Mobile Teacher Stations are parked in the Team Storage Room across the hall from the Staff Workroom

Pre-COVID-19 Classroom

Traditional Classroom with 30 chairs in rows

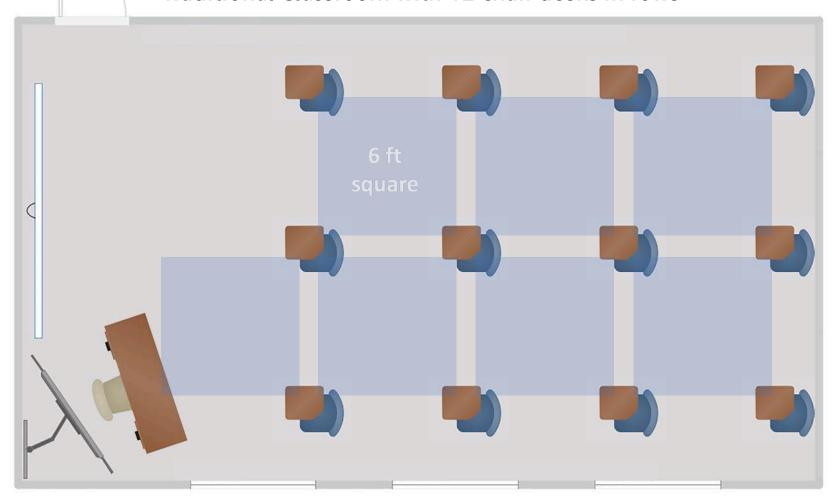




Approximate 700 square feet classroom

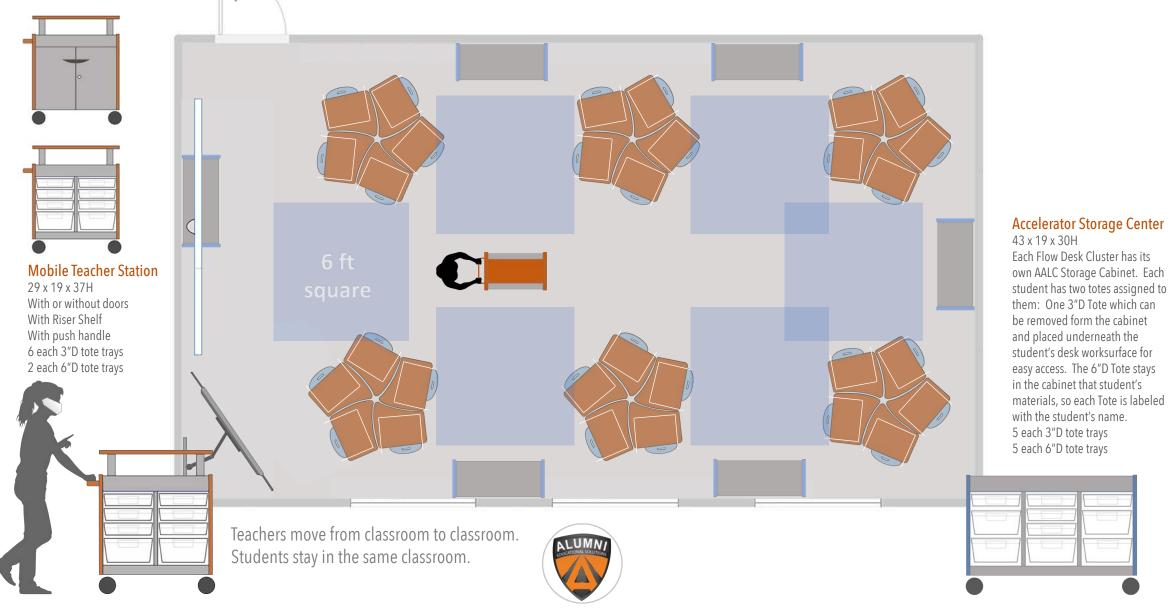
Social Distancing – No Shield

Traditional Classroom with 12 chair desks in rows



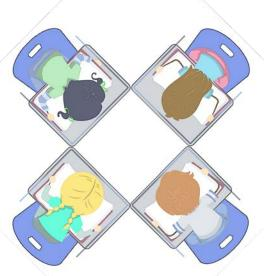


Flow Collaborative Groups with Classroom Health Shields



Traditional Desk Groupings with Classroom Health Shields

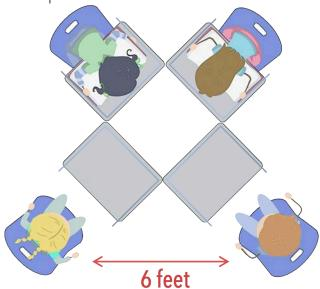




Pushing back chair positions could achieve 6 feet of distance

Compact Storage

When removed from the desktop, the hinges allow the Shield to fold for storage and transport.



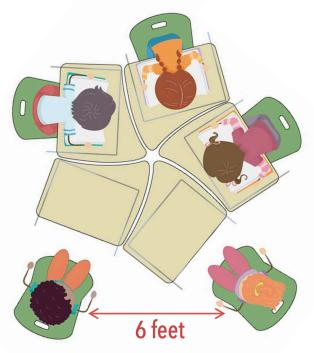
Why is social interaction important for the class?

"Social interaction is important in the classroom because **students** get to communicate with each other ...

Teachers must become lifelong learners who continue to develop and hone their craft by observing students, working with other teachers, and reflecting on their own teaching."

The Impact of Social Interaction on Student Learning - ScholarWorks scholarworks.wmich.edu





1 Year Warranty & Limitation of Liability LIMITED WARRANTY. ALUMNI Classroom Furniture Inc. ("ALUMNI") warrants all panels of its Classroom Health Shield to be free from defects in materials and workmanship under normal use, service, and handling for a one(1) year period as defined below from the date of purchase. One(1) Year Limited Warranty is considered to be the held with the original purchaser only and is validated with a proof of purchase. Mounting Adhesives are considered to be a one-time use products and are replaceable at an additional cost.

These warranties will not include damages as a result of abuse, misuse, vandalism, unauthorized repairs or modifications, defacement, inadequate inspection or maintenance, neglect, accident, improper application, prolonged exposure to extreme temperature or improper use. Neither the receipt of information from Buyer nor delivery by Seller of the Products shall in any manner imply a warranty on the part of Seller that the Products will be suitable for the purposes disclosed by Buyer nor any other obligation or liability on the part of Seller respecting the suitability of the Products. ALUMNI at its sole discretion and subject to a pro-ration of use as determined by ALUMNI will repair or replace the product, or provide the customer a credit for the value of the product subject to the warranty within a reasonable time following the receipt by ALUMNI of such notice of defect.

There are no warranties which extend beyond the description above, and ALUMNI makes no other warranties, expressed or implied, regarding its products, their fitness for any particular purpose, their merchantability, or otherwise. ALUMNI does not make and hereby expressly disclaims any other representation, affirmation, promise, description, sample or warranty of any kind with respect to the product.

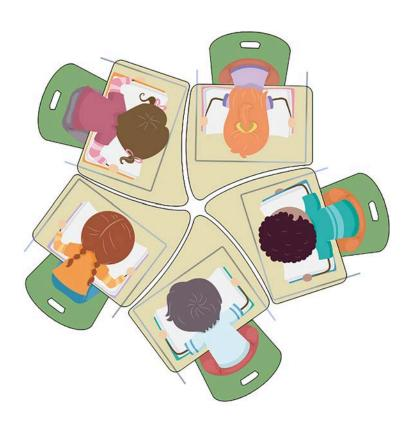
The sole remedy against ALUMNI, and ALUMNI's sole liability under this warranty shall be limited to the repair or replacement of the product, in ALUMNI's sole discretion. In no event shall ALUMNI be liable for the cost of procurement of substitute goods by the consumer, or any special, consequential or incidental damages for the breach of warranty even if ALUMNI has been apprised as to the likelihood of such damages occurring. In no such event shall ALUMNI's liability (whether based on an action or claim in contract, tort, or otherwise) to the customer or any part arising out of or relating to its products or the order or delivery of its products to exceed the purchase price charged by ALUMNI for such products.

These limitations and exclusions will apply regardless of the form of action, including misrepresentation, negligence or gross negligence.

The Alumni Classroom Health Shield (the 'Shield') is intended to function as a close proximity barrier to be used on a desktop where social distancing or other preventive measures intended to reduce possible exposure to the COVID-19 virus are not possible or practicable. The Shield, together with other measures, may assist in reducing droplet exposure for the user and others in close proximity to the user. It is not a complete exposure solution and will not prevent illness caused by or associated with COVID-19. The Shield is intended to be used in combination with other preventive measures. Alumni does not guarantee the performance of the Shield and there is no assurance as to its effectiveness. All representations, warranties and conditions of any kind relating to the Shield, whether express or implied, are excluded and disclaimed to the maximum extent permitted by applicable law. Neither Alumni nor any of its affiliates will be liable for any damages or losses of any kind whatsoever, whether or not foreseeable, in any way relating to the use of the Shield.



Alumni Classroom Health Shields



The objective is to keep students safe while allowing social interaction